







#### **HANDGUN**

29-30 III 2025

Przyszowice Target Alfa Silesia Shooting Range

#### **Main sponsor**



https://sklep.incorsa.pl/

#### **Sponsors**





http://wykrojniki.pl





https://dynamiteoutfit.pl/



https://gatshop.pl/

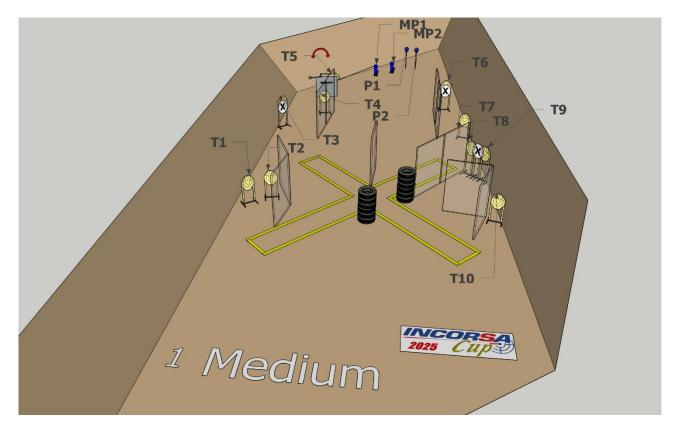


## Stage 1





#### **Grand Power**



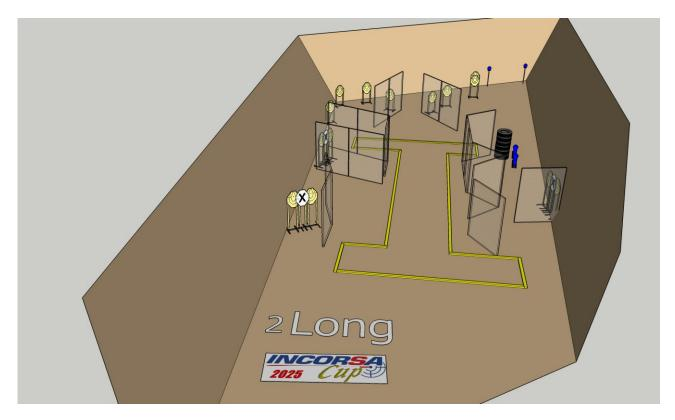
| Targets                | IPSC Targets   | 10 |  |
|------------------------|--|----|--|
|                        | IPSC Mini Poppers  | 2  |  |
|                        | IPSC Metal Plates  | 2  |  |
|                        | No Shoots  | 3  |  |
| Number of rounds to be | 24   |    |  |
| scored                 |  |    |  |
| Handgun Ready          |  |    |  |
| Condition              |  |    |  |
| Start Position         | Standing within the designated area as demonstrated                    |    |  |
| Time Starts            | Audible signal   |    |  |
| Procedure              | At the start signal, engage targets. Mini Popper MP1 activates         |    |  |
|                        | moving target T5. Target T5 remains visible at rest.                   |    |  |
| Briefing               | Safety angles – 90° left, marker right, and top of the backstop. We    |    |  |
|                        | will start scoring while you're still shooting. Feel free to send your |    |  |
|                        | delegate with us to verify your scores.                                |    |  |



## Stage 2



#### Schmeisser

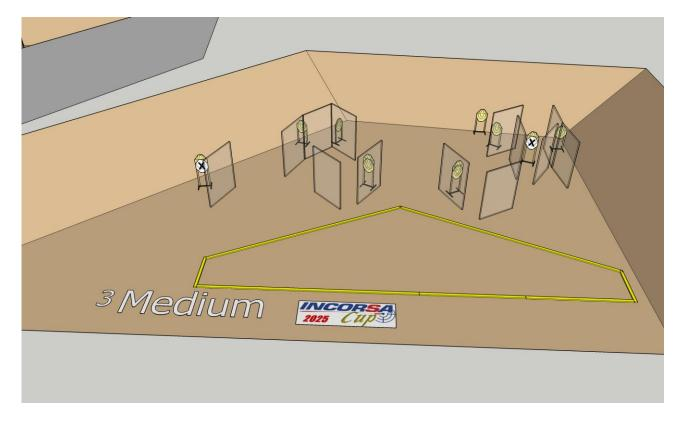


| Targets                | IPSC Targets  | 14 |
|------------------------|---|----|
|                        | IPSC Mini Poppers   | 2  |
|                        | IPSC Metal Plates   | 2  |
|                        | No Shoots   | 3  |
| Number of rounds to be | 32  |    |
| scored                 |   |    |
| Handgun Ready          |   |    |
| Condition              |   |    |
| Start Position         | Standing within the designated area as demonstrated   |    |
| Time Starts            | Audible signal  |    |
| Procedure              | At the start signal, engage targets   |    |
| Briefing               | Safety angles – marker left, marker right, and top of the backstop. We will start scoring while you're still shooting. Feel free to send your delegate with us to verify your scores. |    |









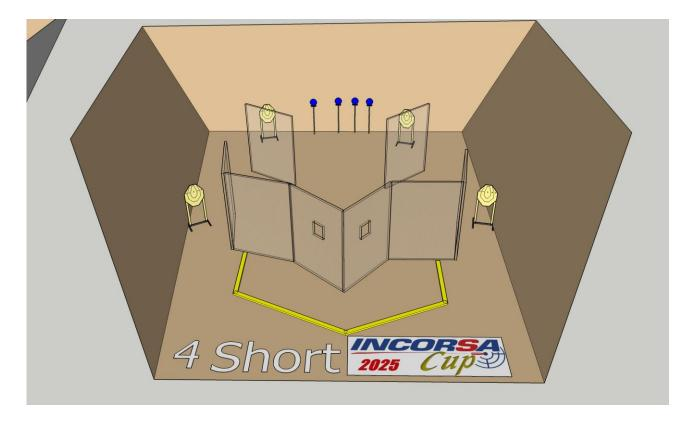
| Targets                | IPSC Targets  | 11 |
|------------------------|---|----|
|                        |   |    |
|                        |   |    |
|                        | No Shoots   | 2  |
| Number of rounds to be | 22  |    |
| scored                 |   |    |
| Handgun Ready          |   |    |
| Condition              |   |    |
| Start Position         | Standing within the designated area as demonstrated                   |    |
| Time Starts            | Audible signal  |    |
| Procedure              | At the start signal, engage targets                                   |    |
| Briefing               | Safety angles – 90° left, 90° right, and top of the backstop. We will |    |
|                        | start scoring while you're still shooting. Feel free to send your     |    |
|                        | delegate with us to verify your scores.                               |    |



### Stage 4



#### Anschutz



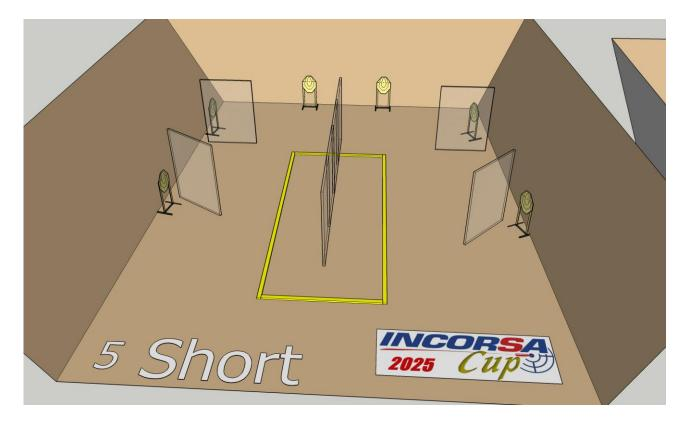
| Targets                | IPSC Targets  | 4   |  |
|------------------------|---|---|--|
|                        |   |   |  |
|                        | IPSC Metal Plates   | 4   |  |
|                        |   |   |  |
| Number of rounds to be | 12  |   |  |
| scored                 |   |   |  |
| Handgun Ready          |   |   |  |
| Condition              |   |   |  |
| Start Position         | Standing within the designat  | Standing within the designated area as demonstrated |  |
| Time Starts            | Audible signal  |   |  |
| Procedure              | At the start signal, engage targets                                   |   |  |
| Briefing               | Safety angles – 90° left, 90° right, and top of the backstop. We will |   |  |
| -                      | start scoring while you're still shooting. Feel free to send your     |   |  |
|                        | delegate with us to verify your scores.                               |   |  |



#### Stage 5



#### Lapua



| Targets                | IPSC Mini Targets   | 6 |
|------------------------|---|---|
|                        |   |   |
|                        |   |   |
|                        |   |   |
| Number of rounds to be | 12  |   |
| scored                 |   |   |
| Handgun Ready          |   |   |
| Condition              |   |   |
| Start Position         | Standing within the designated area as demonstrated                   |   |
| Time Starts            | Audible signal  |   |
| Procedure              | At the start signal, engage targets                                   |   |
| Briefing               | Safety angles – 90° left, 90° right, and top of the backstop. We will |   |
|                        | start scoring while you're still shooting. Feel free to send your     |   |
|                        | delegate with us to verify your scores.                               |   |







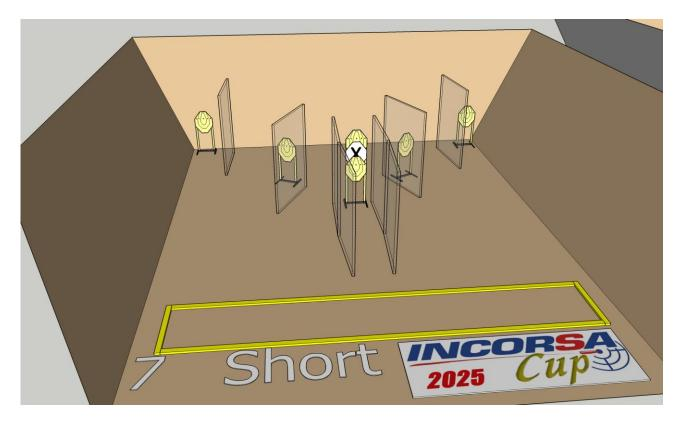


| Targets                | IPSC Targets  | 3  |  |
|------------------------|---|--|--|
|                        |   |  |  |
|                        | IPSC Metal Plates   | 3  |  |
|                        | No Shoots   | 1  |  |
| Number of rounds to be | 9   |  |  |
| scored                 |   |  |  |
| Handgun Ready          | Handgun is on the table on t  | Handgun is on the table on the marker, muzzle is pointed |  |
| Condition              | downrange, handgun is loaded. All needed magazines are on the         |  |  |
|                        | table   | -  |  |
| Start Position         | Standing within the designated area with both hands above             |  |  |
|                        | shoulders as demonstrated   |  |  |
| Time Starts            | Audible signal  |  |  |
| Procedure              | At the start signal, engage targets using strong hand only            |  |  |
| Briefing               | Safety angles – 90° left, 90° right, and top of the backstop. We will |  |  |
|                        |   | I shooting. Feel free to send your                       |  |
|                        | delegate with us to verify your scores.                               |  |  |









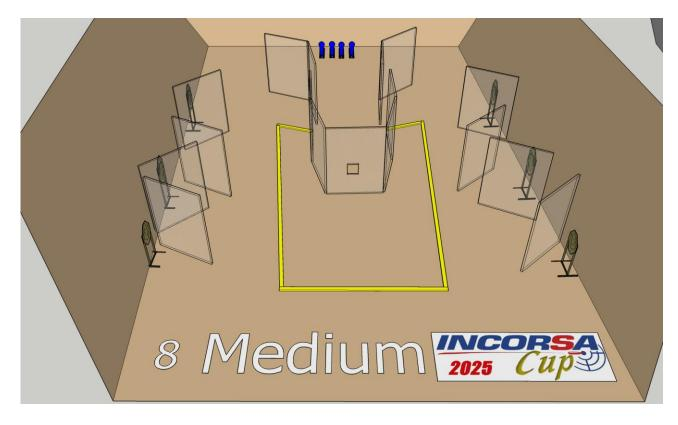
| Targets                | IPSC Targets  | 6 |
|------------------------|---|---|
|                        |   |   |
|                        |   |   |
|                        | No Shoots   | 1 |
| Number of rounds to be | 12  |   |
| scored                 |   |   |
| Handgun Ready          |   |   |
| Condition              |   |   |
| Start Position         | Standing within the designated area as demonstrated                   |   |
| Time Starts            | Audible signal  |   |
| Procedure              | At the start signal, engage targets                                   |   |
| Briefing               | Safety angles – 90° left, 90° right, and top of the backstop. We will |   |
|                        | start scoring while you're still shooting. Feel free to send your     |   |
|                        | delegate with us to verify your scores.                               |   |



#### Stage 8



#### **Dynamite Outfit**



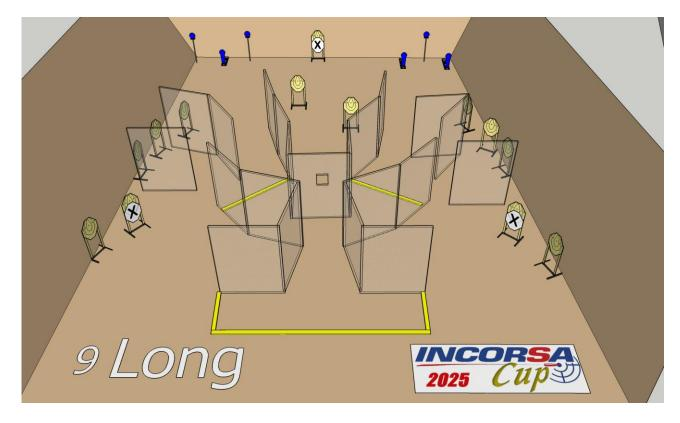
| Targets                | IPSC Targets  | 10 |
|------------------------|---|----|
|                        | IPSC Mini Poppers   | 4  |
|                        |   |    |
|                        |   |    |
| Number of rounds to be | 24  |    |
| scored                 |   |    |
| Handgun Ready          |   |    |
| Condition              |   |    |
| Start Position         | Standing within the designated area as demonstrated                   |    |
| Time Starts            | Audible signal  |    |
| Procedure              | At the start signal, engage targets                                   |    |
| Briefing               | Safety angles – 90° left, 90° right, and top of the backstop. We will |    |
| _                      | start scoring while you're still shooting. Feel free to send your     |    |
|                        | delegate with us to verify your scores.                               |    |



### Stage 9



## Wykrojniki.pl

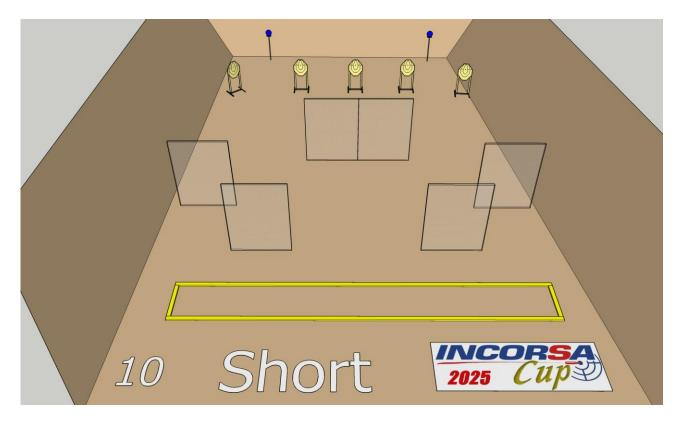


| Targets                | IPSC Targets  | 13 |
|------------------------|---|----|
|                        | IPSC Mini Poppers   | 3  |
|                        | IPSC Metal Plates   | 3  |
|                        | No Shoots   | 3  |
| Number of rounds to be | 32  |    |
| scored                 |   |    |
| Handgun Ready          |   |    |
| Condition              |   |    |
| Start Position         | Standing within the designated area as demonstrated                   |    |
| Time Starts            | Audible signal  |    |
| Procedure              | At the start signal, engage targets                                   |    |
| Briefing               | Safety angles – 90° left, 90° right, and top of the backstop. We will |    |
|                        | start scoring while you're still shooting. Feel free to send your     |    |
|                        | delegate with us to verify your scores.                               |    |









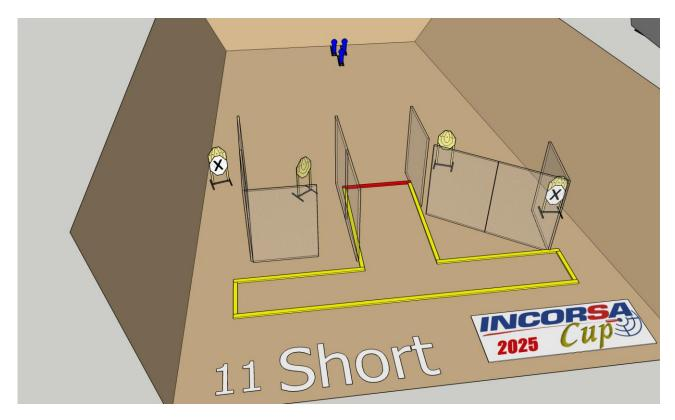
| Targets                | IPSC Targets  | 5 |
|------------------------|---|---|
|                        |   |   |
|                        | IPSC Metal Plates   | 2 |
|                        |   |   |
| Number of rounds to be | 12  |   |
| scored                 |   |   |
| Handgun Ready          |   |   |
| Condition              |   |   |
| Start Position         | Standing within the designated area as demonstrated                   |   |
| Time Starts            | Audible signal  |   |
| Procedure              | At the start signal, engage targets                                   |   |
| Briefing               | Safety angles – 90° left, 90° right, and top of the backstop. We will |   |
|                        | start scoring while you're still shooting. Feel free to send your     |   |
|                        | delegate with us to verify your scores.                               |   |



### Stage 11



#### 3Gun



| Targets                | IPSC Targets  | 4 |
|------------------------|---|---|
|                        | IPSC Mini Poppers   | 3 |
|                        |   |   |
|                        | No Shoots   | 2 |
| Number of rounds to be | 11  |   |
| scored                 |   |   |
| Handgun Ready          |   |   |
| Condition              |   |   |
| Start Position         | Standing with feet touching the marker as demonstrated                |   |
| Time Starts            | Audible signal  |   |
| Procedure              | At the start signal, engage targets                                   |   |
| Briefing               | Safety angles – 90° left, 90° right, and top of the backstop. We will |   |
| -                      | start scoring while you're still shooting. Feel free to send your     |   |
|                        | delegate with us to verify your scores.                               |   |



#### Stage 12



#### Roleski



| Targets                | IPSC Targets  | 9 |
|------------------------|---|---|
|                        | IPSC Mini Poppers   | 3 |
|                        | IPSC Metal Plates   | 2 |
|                        |   |   |
| Number of rounds to be | 23  |   |
| scored                 |   |   |
| Handgun Ready          |   |   |
| Condition              |   |   |
| Start Position         | Standing within the designated area as demonstrated                   |   |
| Time Starts            | Audible signal  |   |
| Procedure              | At the start signal, engage targets. Mini Popper MP1 activates        |   |
|                        | moving target T2. Target T2 remains visible at rest.                  |   |
| Briefing               | Safety angles – 90° left, 90° right, and top of the backstop. We will |   |
|                        | start scoring while you're still shooting. Feel free to send your     |   |
|                        | delegate with us to verify your scores.                               |   |